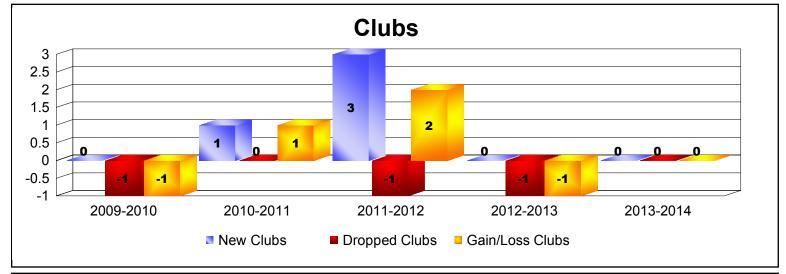
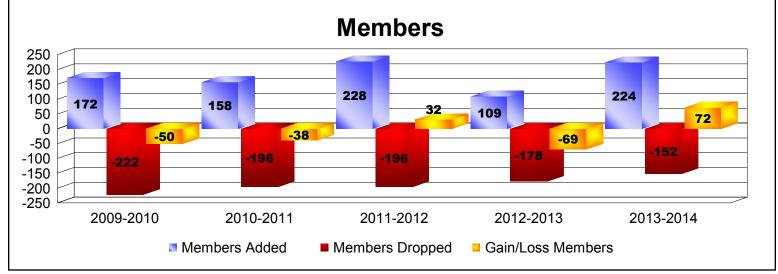
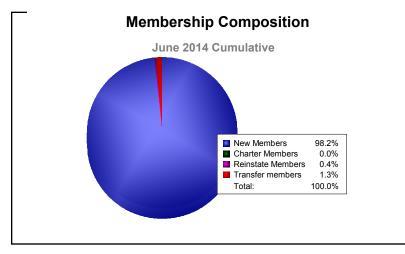
District 337 E

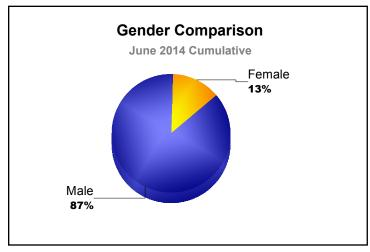
As of June 2014 Cumulative

Year	New Clubs	Dropped Clubs	Gain/ Loss Clubs	New Members	Charter Members	Reinstate Members	Transfer Members	Total Member Added	Total Members Dropped	Gain/ Loss Members
2009-2010	0	-1	-1	157	0	2	13	172	-222	-50
2010-2011	1	0	1	124	26	6	2	158	-196	-38
2011-2012	3	-1	2	127	81	3	17	228	-196	32
2012-2013	0	-1	-1	106	0	0	3	109	-178	-69
2013-2014	0	0	0	220	0	1	3	224	-152	72
Average	1	-1	0	147	21	2	8	178	-189	-11









MBR0065 Page 1 of 1 9/2/2014 12:31:17PM